RESEARCH ARTICLE

Dispersal of non-myrmecochorous plants by a "keystone disperser" ant in a Mediterranean habitat reveals asymmetric interdependence

Á. Barroso · F. Amor · X. Cerdá · R. R. Boulay

Received: 22 September 2012/Revised: 26 October 2012/Accepted: 5 November 2012/Published online: 25 November 2012 © International Union for the Study of Social Insects (IUSSI) 2012

Abstract In contrast to other plant–animal mutualisms, seed dispersal interactions, and particularly seed dispersal by ants, are generally considered asymmetric, non-specialized relationships in which dispersers depend less on plants than vice versa. Although myrmecochory is well understood in many terrestrial ecosystems, dispersal of non-elaiosomebearing seeds by ants has barely been studied outside the Neotropics. Aphaenogaster senilis, a common ant in Southern Spain, collects a great variety of non-myrmecochorous diaspores along with insect prey. At our study site, fleshy fruits of Arum italicum, Phillyrea angustifolia and Pistacia lentiscus represent up to one-fourth of the items collected by A. senilis from June to November. However, they are mostly ignored by other ants. In the laboratory, the addition of A. italicum fruits to A. senilis insect-based diet increased male production and both worker and queen pupae size. Seeds were transported up to 8 m away from the mother plant and deposited in a favorable habitat allowing a relatively high proportion of germination. Given important differences in seed production between species, our data suggest that A. senilis removes virtually all seeds of

Electronic supplementary material The online version of this article (doi:10.1007/s00040-012-0268-0) contains supplementary material, which is available to authorized users.

Á. Barroso · F. Amor · X. Cerdá Estación Biológica de Doñana, CSIC, 41092 Seville, Spain

R. R. Boulay Departamento de Zoología, Universidad de Granada, 18071 Granada, Spain

R. R. Boulay (🖂) Institut de Recherche sur la Biologie de l'Insecte UMR CNRS 7261, Université François Rabelais, 37200 Tours, France e-mail: raphael.boulay@univ-tours.fr *A. italicum*, but a negligible fraction of *P. lentiscus* seeds. We conclude that in contrast to the common view, dispersal of non-myrmecochorous Mediterranean plants by ants might be an important phenomenon. Keystone disperser ants like *A. senilis* probably obtain an important fitness advantage from non-myrmecochorous diaspore collection. However, plant benefit may vary greatly according to the amount of seeds per individual plant and the existence of alternative dispersal agents.

Keywords Fleshy fruits · *Arum italicum* · *Aphaenogaster* · Nutrition · Dispersal

Introduction

Seed dispersal by animals is a popular topic in ecology and evolutionary biology (Snow, 1971; McKey, 1975; Janzen, 1983; Herrera, 1995, 2002). Many fruit and seed consumers have been shown to positively affect plant recruitment and population dynamics, emphasizing the mutualistic nature of this kind of interaction (reviews by Wang and Smith, 2002; Fenner and Thompson, 2004). However, the degree of specialization among partners and influence of current dispersers on the evolution of plant dispersal adaptations are still debated (Wheelwright and Orians, 1982; Herrera, 1995; Jordano, 1995; Alcántara et al., 2007). Several lines of evidence suggest that, in contrast to other highly specialized, tightly coevolved plant-animal mutualisms (e.g. pollination), seed dispersal may consist of asymmetric interactions evolving through diffuse selection. First, dispersal mutualisms involving a single animal species are relatively rare. On the contrary, plants' diaspores attract phylogenetically diverse animal guilds that change over time and space (note that throughout the article we employ diaspores as a general term for dispersal units which may be fruits or seeds depending on the plant species). Second, while plants often rely entirely on animals for seed dispersal, the reverse is not necessarily true because animals can feed on a large variety of resources, creating asymmetric partner interdependence. Third, animals can have contrasting qualitative and quantitative effects on seeds including dispersal, predation and exploitative parasitism (i.e. cheating; Horvitz and Schemske, 1986; Bronstein, 1994; Boulay et al., 2007a).

Ants constitute the most abundant animal fauna of many terrestrial habitats. They are also among the main seed dispersers. Studies of seed dispersal by ants have paid much attention to true myrmecochory. Myrmecochory sensu stricto generally refers to the dispersal of seeds bearing a lipid and nutrient-rich elaiosome (Brew et al., 1989; Hughes et al., 1994; Boulay et al., 2006; Fischer et al., 2008; Pfeiffer et al., 2010). This appendage elicits ants to transport the elaiosomebearing diaspores back to their nest. After it has been consumed mostly by the larvae (Fischer et al., 2005), the ants discard the intact seed with other food remains. By transporting the vulnerable seeds soon after their release, ants allow plants to colonize new habitats (Gorb and Gorb, 2003), reduce intraspecific competition and decrease mortality by predation and fire (Heithaus, 1981; Bond and Slingsby, 1984; Hughes and Westoby, 1992; Boulay et al., 2007a, 2009a). However, ant seed dispersal benefits may differ greatly between species (Giladi, 2006). Gove et al., (2007) coined the term "keystone dispersers" for species within an ant community that contribute disproportionately to seed dispersal. On the contrary, it was shown that, locally, many ants behave as cheaters by detaching elaiosomes in situ without transporting the seeds (Zelikova et al., 2008; Ness et al., 2009; Boulay et al. 2007a, b; Aranda-Rickert and Fracchia, 2011).

Ants do not only disperse elaiosome-bearing seeds. Many tropical ants, particularly in the New World, remove the fleshy fruits of bird-dispersed plants (Roberts and Heithaus, 1986; Böhning-Gaese et al., 1999; Pizo and Oliveira, 2000; Christianini et al., 2007; Christianini and Oliveira, 2009, 2010). In Mediterranean scrublands, the role of ants in fleshy fruits dispersal is controversial (Herrera, 2001). The harvester ant *Messor minor* was suggested to disperse several bird-dispersed plants in a Southern Italy garrigue habitat (Aronne and Wilcock, 1994). However, seed survival and germination after being manipulated by this granivore ant was not tested. Fleshy fruits are transport by *Aphaenogaster* and *Cataglyphis* ants in Spain but the importance of this phenomenon is unknown (Traveset, 1994; Hulme, 1997; Bas et al., 2009).

Seed dispersal by ants has long been considered as a typical example of a non-specialized interaction potentially involving many ant species with no feeding specificity (Beattie and Hughes, 2002). At first glance, food rewards offered by ant-dispersed plants show little morphological and chemical specificity, suggesting that they can attract a large array of omnivorous ants. However, in spite of a few recent studies (e.g. Lubertazzi et al., 2010), the diet of seed disperser ants has not been investigated in great detail, which limits our understanding of their degree of dependence on plants. Moreover, although ant dependence on myrmecochorous seeds has been tested experimentally, the results of independent studies are rather inconsistent. In the field, Morales and Heithaus (1998) showed that increasing the availability of myrmecochorous seeds for Aphaenogaster rudis colonies enhanced queen production, resulting in a less male-biased sex ratio. Further analyses suggested that the observed response was a quantitative effect of adding more food rather than a qualitative effect of elaiosome nutrients (Bono and Heithaus, 2002). Other studies conducted in the laboratory showed an increase of worker but not sexual production in Myrmica ruginodis and M. rubra (Gammans et al., 2005; Fokuhl et al., 2007). In Temnothorax crassispinus it increased female weight and decreased male weight (Fokuhl et al., 2012). Adding Datura elaiosomebearing seeds to a standard diet had no effect on queen survival or brood production in Pogonomyrmex californicus (Marussich, 2006).

To our knowledge, ant dependence on fleshy fruits has not yet been investigated. In the present study, we questioned asymmetric interdependence in mutualisms between ants and non-myrmecochorous plants in a Mediterranean habitat. Our aim was to test the general hypotheses that (1) a limited number of ant species both depend on and provide dispersal service to many non-myrmecochores and (2) the benefit obtained by plants varies between species, depending on crop size (number of seeds or fruits per individual plant). We examined non-myrmecochorous seed use and dispersal by ants in a southern Spain shrub habitat as a model system for testing our hypotheses. The ant Aphaenogaster senilis is a keystone disperser of myrmecochores in Mediterranean habitats across the Iberian Peninsula (Boulay et al., 2007a; 2009a; Espadaler and Gómez, 1997). We assessed the interdependence between A. senilis and the diaspores of the most abundant non-myrmecochorous plants in our study habitat by estimating both the proportion and number of fruits and seeds in their diet. We reasoned that A. senilis dependence on plants would be a function of the proportion of diaspores in their diet, while plant dependence on A. senilis would be a function of the number of retrieved diaspores compared to species-specific crop size. We also tested experimentally whether diet supplementation with Arum italicum fruits affected larval fate and pupae size in the laboratory. Finally, we compared A. senilis diasporeremoval behavior with that of other ants present in the same

community and measured seed survival, germination rates and dispersal distances.

Materials and methods

Study system

The study was conducted at La Algaida, Doñana Natural Park (Southern Spain; 36°51.467'N, 6°19.295'W, 2 m elevation). It is located in a Mediterranean region with oceanic influence. Summers are hot and dry, while winters are cool and humid. The study area is a sandy strip located between a pine forest and a marshland. Shrub vegetation is dominated by Pistacia lentiscus (Anacardiaceae) and Phillvrea angustifolia (Oleaceae). Both produce large crops of small bird-dispersed drupes (ESM) that can exceed 10,000 fruits in the case of P. lentiscus (Jordano 1989). They fructify in autumn (October-November). Herbs produce much smaller crop size than shrubs. They include various species of Poaceae and Asteraceae. Arum italicum (Araceae), Ornithogalum orthophyllum (Liliaceae), Juncus acutus (Juncaceae) and Narcissus serotinus (Amaryllidaceae) are also relatively frequent. A. italicum is a perennial shadetolerant herb that grows preferentially below P. lentiscus. Each plant is composed of one to three 30-cm high spadices that produce up to 100 red fleshy fruits that mature in July (Méndez and Díaz, 2001). The fruits contain calcium oxalate crystals, which are toxic for mammals and to our knowledge no legitimate disperser has been described (Herrera, 1989). O. orthophyllum is also a perennial herb that grows in patches. Each 10 cm stalk produces a few capsules that often lie directly on the ground (ESM). Fructification of O. orthophyllum occurs in March. No myrmecochore is present in the study area, but a few plants of R. alaternus grow about 1 km away.

The ant community is composed of at least 11 species, among which *A. senilis*, *Messor barbarus*, *Tetramorium forte* and *Cataglyphis rosenhaueri* are the most abundant. *A. senilis* is a monogynous, monandrous species. Colonies contain an average of 1,300 monomorphic workers that are about 5 mm long and weight 5–8 mg (Boulay et al., 2007c). At our study site, average nest density is 174 nests ha⁻¹ (A. Barroso, unpublished data). This ant is strictly diurnal species and is active from February to November. Colonies frequently relocate nests, depending on environmental constraints. In spring and fall they occupy open areas, while in summer they move into the shade to obtain relief from extreme heat.

Colonies disperse by fission. As a consequence, resources are almost entirely allocated to the production of workers and queen-derived males. Very few queens are produced while the mother queen is present in the colony. Experimental removal of the mother queen from laboratory colonies stimulates a few totipotent first instar larvae to develop into replacement queens (Boulay et al., 2009b). About 10 days after the queen is removed, workers also start laying haploid eggs that hatch after 30 days and develop into males.

Interdependence between *A. senilis* and non-myrmecochorous diaspores: diet analysis

The proportion and number of diaspores in *A. senilis* diet were estimated in two steps. First, the proportion of diaspores in the diet was estimated. Foragers carrying items back to the nest were sampled from 57 nests and over 16 sampling days between June 2003 and November 2009. Up to 100 ants were collected at each nest entrance. All food items were kept in 70 % alcohol and identified in the laboratory.

In a second step, the number of loaded workers returning to their nest was recorded. A total of 86 nests were observed over 19 days between April 2004 and November 2009. Each nest was sampled during 10 min sessions, once every hour, for the duration of their daily foraging activity. Foraging generally lasts 12 h starting at 8:00 a.m. (Solar Local Time; Caut et al., in press). In order to limit interference caused by observers on ant foraging activity, foragers were not collected. For each nest, the estimated number of retrieved items was then multiplied by the proportion of diaspore in the diet during the same month of the year (obtained from step 1). Between months differences in diaspore proportions and quantities were compared by ANOVA (R Development Core Team, 2010).

A. senilis dependence on *A. italicum* non-myrmecochorous diaspores: diet supplementation

The effect of fruit consumption on A. senilis larval development was investigated in the laboratory. Ten colonies were collected in June 2011 near the study site. They were maintained in the laboratory in $26 \times 17 \times 12$ cm $(length \times width \times height)$ plastic containers, the inner wall of which was coated with Fluon[®]. Colonies were provided one teaspoon of sliced Tenebrio molitor mealworms (approximately 2.5 g fresh weight) three times a week, and maintained at 28 °C in darkness. The ants could shelter in four 2×20 cm test tubes half filled with water maintained with a cotton plug. After 3 months in control conditions, 2 queenless groups of 200 workers and 20 first instar larvae were prepared from each mother colony. Each group was then fed three times a week with either one teaspoon of sliced mealworms (Control; n = 10) or with one teaspoon of sliced mealworms plus two A. italicum fruits (Treatment; n = 10). Therefore, both control and treatment groups received an excess of mealworms in comparison to the ration supplied to our stock colonies that contain ca. 1.000 workers and a much larger brood. A. italicum fruit and seed fresh weights measured on a Sartorius 10^{-4} g precision balance were 0.200 ± 0.010 and 0.061 ± 0.007 g, respectively (mean \pm SE; n = 20). So, each treatment group received 0.834 ± 0.078 g of pulp per week, which is approximately 14 % of the mealworm ration. The fruits used had been frozen and stored at -20 °C just after collection in the field. The production of worker, queen and male pupae was checked three times a week during the 3 months of the experiment. Pupae length was then measured on a Leica[®] stereomicroscope equipped with a digital camera. Worker mortality rate (percentage of death day^{-1}) was estimated by counting the number of living workers after 42 and 84 days and averaging mortality rates over both periods. Linear mixed models were used to test differences in the production and size of worker, queen and male and in worker mortality rates. The colony of origin was included as a random factor, while diet was a fixed factor. Holm's sequential Bonferroni procedure was used to control for the risk of accepting false negatives (R Development Core Team, 2010).

Dependence of plants on *A. senilis*: relative specificity of diaspore-removal behavior

The relative importance of diaspore removal by ants versus vertebrates was tested in three field experiments for four plant fruits (*A. italicum*, *P. angustifolia*, *P. lentiscus* and *O. orthophyllum*) during their respective period of fructification. These four species were chosen because they were among the most abundant in the diet of *A. senilis* (see Results).

The first experiment compared fruit removal by ants and other animals. Fruit depots of A. italicum, P. angustifolia and P. lentiscus were set up on the ground during their respective fructification periods. At 8:00 a.m., 15 pairs of depots containing 10 fruits each were set up near the plants. One depot of each pair was open to all animals, while the other was covered with a wire mesh. The size of the mesh (1 cm) allowed the passage of invertebrates, including ants, but not that of vertebrates like mice. Preliminary observations indicated that in contrast the other plants, the fruit of O. orthophyllum remained attached to the plant. Ants were observed cutting the peduncle of the fruit and the stalk in order to remove the fruit. For that reason, we chose to adapt the procedure for this plant species and offer the seeds in less artificial conditions. We selected 15 pairs of plants, counted the number of capsules at 8:00 a.m. and covered half of them with a vertebrate excluder. The other half remained accessible to all animals. Non-removed diaspores were counted after 24 h. Linear mixed models were used to compare diaspore removal between control (open) and experimental (vertebrate excluder) depots, with the pair considered as a random factor. Plant species and vertebrate excluder were fixed factors. The lme function from the R software was used to fit linear mixed models (R Development Core Team, 2010).

The second experiment compared diaspore removal of A. italicum, P. lentiscus, P. angustifolia and O. orthophyllum by diurnal invertebrates, particularly ants. This experiment was conducted during the period of fructification of each plant species. Depending on the plant species, 15 or 30 observation stations were observed. These stations were set up between 8:00 and 10:00 a.m., close to fruiting plants. Each station was composed of a 60×60 cm quadrat at the center of which 5-20 fruits were deposited, depending on the plant species. Ant presence and behavior were recorded in the quadrats during 3 min every hour until 8:00 p.m. or until the fruits had been removed. Ant behavior was classified as (1) ignore, (2) antennate, explore or feed on the pulp and (3) remove diaspore. For each plant species, the frequency of each behavioral category was compared between ant species by means of Pearson χ^2 test (R Development Core Team, 2010). In addition, linear mixed models were fitted for each plant species with removal rate per hour as the response variable and the occurrence of each ant species in the quadrat during the previous hour as explanatory variable. The quadrats were included as random variables.

A third experiment estimated the fruit removal rate of *A. italicum* by nocturnal animals. Before sun set (9:00 p.m.) we used small wooden sticks to mark the exact position of each fruit located below 15 plants with a. After sunrise, at 8:00 a.m. the following day, we recorded whether the fruits were still at the same location. This experiment was repeated on three consecutive nights during the fruiting period of *A. italicum* (8, 9 and 10 July 2009).

Dependence of plants on *A. senilis*: dispersal distance, seed survival and germination

Field and laboratory data were collected to determine how *A. senilis* affects diaspore fate during and after dispersal. Distance of diaspore dispersal by *A. senilis* was estimated for *A. italicum* only. Thirty plants were monitored during periods of 3 min h^{-1} during 12 h. When *A. senilis* workers were observed removing fruits, they were followed to their nest entrance and the plant–nest distance was measured. The nest day an area represented by a 2 m radius quarter-circle centered on the nest was carefully checked during approximately 1 h to locate rejected *A. italicum* seeds.

Seeds of *A. italicum*, *P. lentiscus*, *P. angustifolia* and *O. orthophyllum* were collected after they had been rejected in the vicinity of the nests (<1 m). They were brought to the lab and moistened in water for 24 h. They were then cut longitudinally and placed in a 1 % Tetrazolium (TZ) water

solution for 24 h. This treatment results in live (respirating) embryos being stained red (Grooms, 2006), which were subsequently the seeds that we classified, and counted, as survivors. Pearson χ^2 test was used to compare seed survival between plant species.

Two germination tests were conducted using freshly collected A. italicum seeds. The aim of these experiments was to test whether pulp removal by ants affected seed germination. First, 50 seeds were collected outside A. senilis nests (<1 m; dispersed) and 50 seeds were collected from plants (non-dispersed). These were sowed individually in peat pots that were maintained in a green house at 25 °C. Water was provided every 2-3 days. The proportion of germinated seeds in both groups was checked after 20 weeks and compared using Yates-corrected χ^2 test. A second experiment was conducted in the field using seeds collected in August 2009. Sixteen pockets prepared with a mosquito net were filled each with 12 ant-dispersed seeds collected at the nest entrance. Six other pockets were filled with six non-dispersed seeds extracted from matured fruits collected on the plants (all the fruit pulp was carefully washed out). The seeds were sowed in what is typically a favorable habitat, i.e., below established P. lentiscus shrubs, in September 2009. Germination was checked after 27 weeks. The proportion of germinated seeds per envelope was compared between treatments by ANOVA (R Development Core Team, 2010).

Results

Interdependence between *A. senilis* and non-myrmecochorous diaspores: diet analysis

A total of 2,148 retrieved food items were sampled, out of which 334 (16 %) were seeds or fruits. The remaining were mostly insect corpses, flower petals and bird feces. The proportion of diaspores in the diet was close to zero from February to May but increased significantly in the second part of the year (difference between months: ANOVA: $F_{9,47} = 6.13$, P < 0.0001). In October diaspores represented 46 \pm 10 % (mean \pm SE) of all retrieved food items. Fruits of A. italicum, P. lentiscus and P. angustifolia were among the preferred diaspores. In July, fruits of A. italicum accounted for almost one-fourth of the retrieved items $(22 \pm 9 \%, \text{ Fig. 1a})$. In autumn, the fruits of A. *italicum* were no longer available and the ants switched to those of P. lentiscus and P. angustifolia. In October, the fruits of both plants accounted for a major fraction of the diet of A. senilis (12 ± 8 and 25 ± 13 %, respectively). Other seeds and fruits retrieved in lesser proportions included those of acutus (Juncaceae), N. serotinus (Amaryllidaceae), Л.

Rhamnus alaternus (Rhamnaceae), *Anagallis* sp. (Primulaceae), *Erodium* sp. (Geraniaceae), *Medicago* sp. (Fabaceae), *Frankenia laevis* (Frankeniaceae) and various species of unidentified Poaceae and Asteraceae.

The foraging activity of *A. senilis* showed a marked annual pattern. The number of retrieved food items was the highest in May, ranging between 336 and 1,242 items nest⁻¹ day⁻¹, and the lowest in November, ranging between 6 and 96 items nest⁻¹ day⁻¹. The combination of the number and proportion of items retrieved per day and nest indicated that the estimated number of retrieved diaspores increased significantly between June and November compared to the previous months (Fig. 1b; ANOVA: $F_{9,76} = 11.58$, P < 0.0001). In June, colonies of *A. senilis* retrieved up to 37.9 ± 8.3 (mean ± SE) fruits of *A. italicum* per day and in October they collected 16.0 ± 2.6 and 32.3 ± 5.4 fruits of *P. lentiscus* and *P. angustifolia*, respectively.

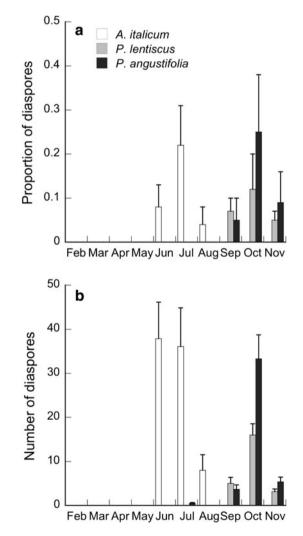


Fig. 1 Annual variations in the proportion (a) and number (b) of diaspores in the diet of *A. senilis*. Values are mean \pm SE

A. senilis dependence on A. italicum

non-myrmecochorous diaspores: diet supplementation

The addition of *A. italicum* fruits to a normal mealworm-based diet had two major consequences. It increased diploid larvae size and the number of workers produced males. Although the number of first instar diploid larvae developing into workers and queens did not differ significantly between the two diets, both female castes were significantly larger when *A. italicum* fruits were provided (Table 1). Queen and worker pupae were 10 and 9 % longer when *A. italicum* fruits were provided.

Only five male pupae were produced in total during the first 3 weeks of the experiment. Since orphan workers begin producing male egg after about 10 days, these males were in all likelihood male offspring of the removed queens. These males were removed from the analysis. Workers' male offspring pupae first appeared after 50 days. They were 2.1 times more numerous when *A. italicum* fruits were provided (Table 1). Males were only 2 % longer with *A. italicum* fruits, which was not significantly different. On average, 1.39 ± 0.07 workers died every day in both treatments, which represented a mortality rate of 0.94 ± 0.10 % dead workers day⁻¹. Mortality rate did not differ according to the diet.

Dependence of plants on *A. senilis*: relative specificity of diaspore-removal behavior

The proportion of seeds removed in 24 h differed significantly between plant species (lme: $F_{3,59} = 12.79, P < 0001$). A. itali-

Table 1 Effect of diet supplementation with A. *italicum* fruits on the number and size of worker, male and queen pupae and worker survival rate

	MW	MW/Ar	<i>df</i> (num, den)	F	Р
Number of new queens	3.4 ± 0.37	2.5 ± 0.52	1, 9	2.93	0.1212
Number of new workers	9.4 ± 1.49	11.2 ± 1.22	1, 9	3.57	0.0913
Number of workers' male offspring	2.8 ± 1.06	6.0 ± 1.17	1, 9	11.29	0.0084
Queen size (mm)	5.21 ± 0.07	5.74 ± 0.11	1, 44	20.70	0.0001
Worker size (mm)	4.18 ± 0.05	4.57 ± 0.05	1, 136	57.23	0.0001
Male size (mm)	4.35 ± 0.04	4.44 ± 0.05	1, 44	3.02	0.0891
Worker mortality rate (% of death day ⁻¹)	1.01 ± 0.07	0.97 ± 0.07	1, 9	0.09	0.7669

All values are mean \pm SE. Bold values denote significant differences after Holms' sequential Bonferroni correction. N = 10 groups per diet *MW* mealworm diet, *MW/Ar* mealworm diet supplemented with *A. italicum* fruits

Table 2 Percentages of removed diaspores after 24 h (mean \pm SE) with and without vertebrate excluders

	Open depots	With vertebrate excluder
A. italicum (a)	0.97 ± 0.02	0.99 ± 0.01
O. orthophyllum (b)	0.46 ± 0.12	0.41 ± 0.12
P. angustifolia (a)	0.85 ± 0.08	0.83 ± 0.07
P. lentiscus (b)	0.49 ± 0.11	0.58 ± 0.11

Different letters between parentheses denote significant differences between plant species. There was no significant difference between open and vertebrate-excluded depots. N = 15 depots per species and treatment

cum and *P. angustifolia* were the most rapidly removed fruits, while the removal rates of both *P. lentiscus* and *O. orthophyllum* were lower. The vertebrate excluder did not significantly affect removal rate (Table 2; lme: $F_{1,59} = 0.04$, P = 0.84), nor did the vertebrate excluder effect interact significantly with that of plant species (lme: $F_{3,59} = 0.33$, P < 0.80). This suggests that once they are on the ground, diaspores of the four plant species are mostly removed by invertebrates and that vertebrates have little or no impact on removal.

A total of seven ant species were observed around the studied plants. A. senilis (Asen) and Tetramorium fortis (Tfor) were active from February to November and were frequently observed in the sampling quadrats near the fruiting plants. By contrast, Cataglyphis rosenhaueri (Cros) and Crematogaster auberti (Caub) were only active in summer, during the fructification of A. italicum. The frequency of diaspore-removal behavior was extremely biased toward A. senilis. With the exception of M. barbarus (Mbar), that was seen transporting one drupe of P. angustifolia and one drupe of P. lentiscus, A. senilis was the only species that removed diaspores (Fig. 2). The other ant species either ignored them or explored them with their antenna. The proportion of removal behaviors by A. senilis versus both of the other behavioral classes (ignore and explore) did not vary significantly between plant species ($\gamma^2 = 3.83$, df = 3, P = 0.2803). No other interaction between diaspores and other diurnal invertebrates was recorded except for one coleopteran that was observed eating an A. italicum fruit.

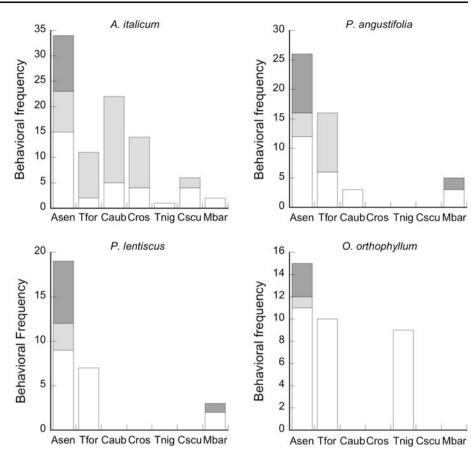
These results were corroborated by the fact that the proportion of removed diaspores in 1 h correlated significantly with the occurrence of *A. senilis* during the previous hour, but not with that of other ant species (Fig. 3; Table 3).

Out of 225 fruits of *A. italicum* localized below the 15 plants before sunset, only 6 (2.7 %) were removed by nocturnal animals.

Dependence of plants on *A. senilis*: seed dispersal, survival and germination

Of the 30 plants that were monitored, 28 were visited by one to three *A. senilis* colonies. The majority of seeds (41 %)

Fig. 2 Relative frequency of behavioral interactions between the most abundant ant species and the diaspores of four plant species. White ignore, light grey antennate/explore, dark grey remove. Ant species: Asen Aphaenogaster senilis, Tfor Tetramorium forte, Caub Crematogaster auberti, Cros Cataglyphis rosenhaueri, Tnig Tapinoma nigerrimum, Cscu Crematogaster scutellaris, Mbar Messor barbarus



were first moved to a nest located 2–4 m away from the mother plant (Fig. 4) with a few seeds transported as far as 8 m. A second movement occurred after the ants had consumed the fruit pulp. A total of 399 *A. italicum* seeds were discovered after they had been discarded from ant nests. Most seeds (48 %) were discarded between 25 and 50 cm away from the nest entrances (Fig. 4).

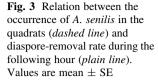
The Tetrazolium testing indicated that 92 % (n = 26 seeds) of *A. italicum* seeds rejected by *A. senilis* were still alive. This percentage was similarly high, and not significantly different, for the other plant species, *P. lentiscus* (80 %, n = 10), *P. angustifolia* (96 %, n = 28) and *O. orthophyllum* (100 %, n = 37; $\chi^2 = 8$, df = 6, P = 0.2381).

Germination tests gave contrasting results in the lab and in the field. After 20 weeks in laboratory conditions, non-dispersed *A. italicum* seeds germinated in a significantly higher proportion than dispersed seeds (88 % vs. 68 %; Yates-corrected $\chi^2 = 4.72$; df = 1; P = 0.029; n = 50 seeds per treatment). However, after 27 weeks, the average proportion of seeds that germinated per pocket in the field was not significantly different between dispersed and non-dispersed seeds (51 ± 21 vs. 39 ± 7 %, mean ± SE, respectively; ANOVA: $F_{1, 21} = 1.05$, P = 0.3186).

Discussion

This study demonstrates the complexity and variable degree of interdependence asymmetry in ant-seed dispersal interactions. As hypothesized, detailed diet analysis showed that, depending on the season, non-myrmecochorous diaspores may account for a relatively high proportion of the food items retrieved by A. senilis, emphasizing their importance for ants. Moreover, the supplementation of a normal mealworm-based diet with A. italicum fruits enhanced the number of produced males and the size of workers and queens. A. senilis was found to be the primary disperser of A. *italicum* and O. *orthophyllum* and to remove a high proportion of the fallen fruits of P. lentiscus and P. angustifolia, which directly supports our second hypothesis. In our study site, seeds were moved several meters away from the mother plant, and a high proportion survived and germinated. However, the estimated number of removed fruits per nest was low and suggested that, depending on the plant species, ants could either retrieve virtually the entire fruit crop of an individual plant or only a negligible portion.

Seed dispersal by ants has mostly been studied from the plant perspective by determining the potential effect of ants on plant demography and reproduction. Yet, understanding



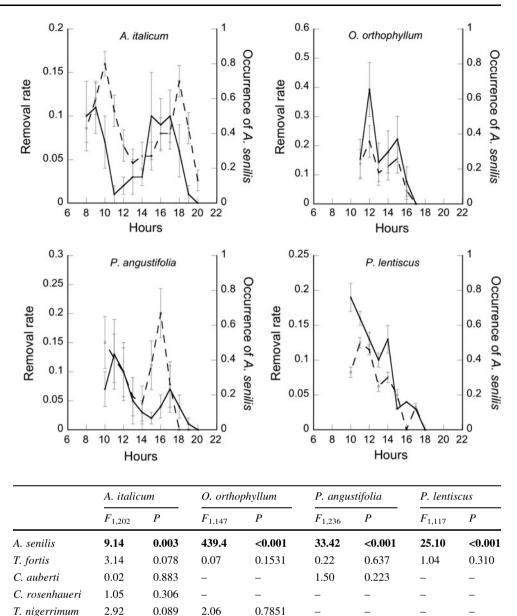


 Table 3 Results of the four linear mixed models testing the relation between the occurrence of ant species in a quadrat and diaspore-removal rate during the following hour

Results in bold denote significant correlation between species occurrence and removal rate

the evolution of seed dispersal by ants also requires insight into the effect of plant rewards on ants. The diet of ants that are keystone seed dispersers is only known for a few species (Lubertazzi et al., 2010). At our study site *A. senilis* collected a large array of food items, which confirms their omnivorous regime. Particularly interesting are the relative importance and diversity of diaspores included in their diet. In summer and fall, fruits represented up to 1/4 of the retrieved items. These diaspores belonged to at least 12 plant families. The fruits of *A. italicum* and of *P. lentiscus* and *P. angustifolia* were *A. senilis*' preferred diaspores in summer and autumn, respectively. A few seeds of *Rhamnus alaternus* were also collected, although this species does not

C. scutellaris

M. barbarus

1.63

2.55

0.203

0.115

_

grow in our study plot. This suggests that these seeds had been removed from bird droppings, as has been shown in other regions (Aronne and Wilcock, 1994; Bas et al., 2009).

0.083

0.59

0.442

_

3.03

Pistacia lentiscus and *P. angustifolia* are known to be dispersed by birds (Jordano, 1989). The lack of difference in seed removal between open and vertebrate-excluded depots suggests that, during our study, birds or other vertebrates did not remove the fallen fruits of either. To our knowledge, no legitimate disperser had been described for *A. italicum* and *O. orthophyllum*. The fact that fruit removal rate was not affected by the presence of a wire mesh indicates that vertebrates are not involved in both plants dispersal. Field observations further showed that during the day, the fruits

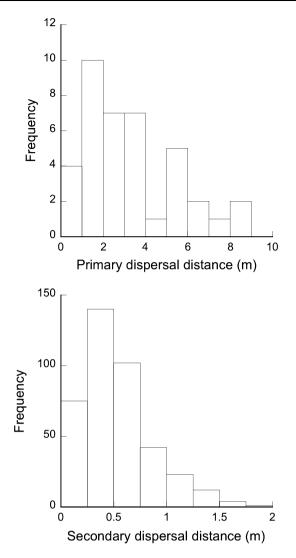


Fig. 4 Distribution of primary and secondary dispersal distances of *A. italicum* fruits. Primary dispersal is from the plant to the nest. Secondary dispersal is from the nest to the final rejection location

were mostly removed by *A. senilis*. During the night removal of *A. italicum* by nocturnal animals (such as slugs or snails) is very low (2.7 %). This suggests that *A. senilis* is the main disperser of *A. italicum* and *O. orthophyllum*. The fruits of *A. italicum* are toxic to mammals but not to *A. senilis*, which intensively removed them. In the laboratory, the pulp was consumed both by the workers and the larvae (personal observation).

The effect of adding *A. italicum* diaspores to an ad libitum insect-based diet produced different effects than those reported with elaiosome-bearing seeds (Gammans et al., 2005; Fokuhl et al., 2007, 2012). *Arum italicum* fruits did not alter orphan worker survival but increased the number of their sons and thus their inclusive fitness. The absence of the queen does not represent a hopeless reproductive situation for *A. senilis* because workers can lay their own haploid male eggs and raise their sister larvae into replacement queens (Boulay et al., 2009b). Increasing male production by workers clearly enhances their direct fitness. Moreover, increasing both worker and queen pupae size probably increases their chance of success, and indirectly the whole colony fitness.

The mechanism by which the consumption of A. italicum fruits alters worker reproduction and larval growth is beyond the scope of the present study. However, this effect is probably qualitative rather than quantitative, since mealworms were provided in large excess to treatment and control groups. The pulp of A. italicum contains a high concentration of carbohydrates and carotenoids (Debussche et al., 1987) and possibly many other nutrients that might affect larval development and worker egg-laying. In addition, the consumption of A. *italicum* pulp by adult workers might affect their physiology and behavior, and indirectly the way nurses rear the brood. The observed effect may also not be specific of A. *italicum*; providing the fruits of other plant species may have yield similar consequences on ants. Moreover, our result may be amplified by the fact that our laboratory colonies have only access to mealworms. Although mealworms constitute a preferred food item compared to plants, recent studies have shown that this omnivorous ant relies on both plant and arthropod food items (Caut et al., in press). Further studies are necessary to test these hypotheses.

Although the offered fruits potentially attracted several ant species, most behaved as cheaters by feeding on the pulp without contributing effectively to dispersal. *A. senilis* was almost the only species that removed diaspores. The genus *Aphaenogaster*, including *A. senilis*, is known to be an important myrmecochore partner (Hughes et al., 1994; Boulay et al., 2005; Manzaneda et al., 2007; Boulay et al., 2007a, b; Espadaler and Gómez, 1996; Zelikova et al., 2008; Ness et al., 2009). These results cast doubts on the hypothesis that seed dispersal by ants is an unspecialized interaction. They also contradict the hypothesis according to which the main myrmecochorous seed dispersers are scavengers that rarely collect plant material other than elaiosomes (Hughes et al., 1994).

At least two non-exclusive hypotheses may explain the predominant role of *Aphaenogaster* species in fruit and seed removal. First, as suggested by Boulay et al. (2007a), *Aphaenogaster* are generally subordinate species that are very quick to discover food items. Conversely, these ants are not efficient at defending food against small, mass recruiting dominant species like *Tetramorium forte* or *Tapinoma nigerrimum*. They may therefore prefer to remove food items rapidly to their nest to consume them away from the threat of competitors. A second hypothesis is that, unlike other species (e.g. *Tapinoma nigerrimum*, *Cataglyphis rosenhaueri*, etc.) in which foragers fill their crop with liquid food in situ in order to regurgitate it to their

larvae once in the nest (Eisner, 1957), *Aphaenogaster* workers are not capable of trophallaxis. Instead, they have to transport solid food items to the nest and then bring the larvae onto these items. In our lab experiment, we observed larvae feeding directly on the pulp of *A. italicum* although this could not be quantified. Interestingly, in the tropics, Ponerine ants are among the main secondary dispersers of fleshy fruits (Pizo and Oliveira, 1998; Fourcassié and Oliveira, 2002; Passos and Oliveira, 2004). Like *Aphae nogaster*, these species are not dominant and do not perform trophallaxis.

The benefit for plants of seed dispersal by ants depends on post-dispersal seed fate and on the number of seeds that are removed compared to annual crop size. Survival of antdispersed seeds was relatively high for the four plant species. Germination tests conducted on A. italicum resulted in a significantly lower germination rate of dispersed than nondispersed seeds in the laboratory but not in the field. This apparent discrepancy between field and laboratory results is difficult to explain and should be taken carefully, given the small sample size of non-dispersed seeds in the field. The presence of more pulp remaining on the dispersed seeds used in the field may have enhanced germination, thus reducing the difference with non-dispersed seeds. Although both tests suggested a lower germination rate for dispersed seeds of A. italicum, this rate was still relatively high $(39 \pm 7 \%)$. Such limited negative effect on germination rate may be compensated by advantages related to dispersal distance and deposition site. Primary dispersal allowed transporting most A. italicum fruits an average of 2-4 m away from the mother plant. This corresponds to the average foraging distance of A. senilis (Cerdá et al., 2009). This dispersal distance may be sufficient to promote the colonization of new habitats for small herbs like A. italicum but might not be relevant for shrubs whose fruits can be transported a 100 m by birds (Traveset, 1994; Hulme, 1997). After they consumed the pulp, A. senilis scattered the seeds up to 2 m from their nest, which probably contributes to reduce intraspecific competition compared to non-dispersed seeds that remain clustered below the mother plant. Moreover, at our study site, A. italicum only grows in the shade of shrubs separated by low-vegetation gaps of only a few meters. A. senilis, which in summer also nests in the shade of shrubs, may allow seeds to cross these gaps to reach favorable habitats. Seeds rejected in the vicinity of the nest may also obtain nutrients favorable to their growth, as has been suggested for several myrmecochores (Manzaneda and Rey, 2012). However this hypothesis should be more rigorously tested.

From the ant perspective, the proportion of seeds in the diet was relatively high during the second half of the year. However, at that time ant foraging activity decreased dramatically and the absolute number of collected diaspores did not exceed 40 per day. This means that foragers from one nest could virtually remove all the fruits of a single spadix (up to 100; Méndez and Díaz, 2001) in <3 days. By contrast, for shrubs like *P. lentiscus*, ant impact may be negligible. Given a rough crop size estimate of 10,000 fruits per adult plant (Jordano, 1989), each colony of *A. senilis* is likely to remove at most 0.16 % of a plant crop per day.

To conclude, we have shown that dispersal of non-myrmecochorous plants by ants in Mediterranean habitats is an underappreciated phenomenon. Fleshy fruits are an important component of some ants' diet, but their contribution to seed dispersal may vary between plant species, depending on crop size. This emphasizes the variable degree of asymmetry in the interdependence between ants and plants. More generally, our results suggest that although plant rewards are apparently non-specific and could potentially attract a large variety of consumers, a few partners have a decisive impact on seed fate.

Acknowledgments We are grateful to Ana Carvajal for assistance in the laboratory and Dr Marcos Méndez for information on the biology of *Arum italicum*. Jacqueline Minett helped editing English. We are also grateful to Dr Elena Angulo, Prof Johan Billen and two anonymous reviewers for greatly improving the manuscript. This work was funded by MICINN and FEDER (projects CGL2009-12472 to RB and CGL2009-09690 to XC) and MICINN (project CONSOLIDER-MONTES CSD2008-00040 to RB and XC); AB thanks the Consejería de Educación (Junta de Andalucía) for work leave. We thank the authorities of Doñana Natural Park for providing permits and facilities to conduct this study. All experiments comply with current Spanish legislation.

References

- Alcántara J.M., Rey P.J., Manzaneda A.J., Boulay R., Ramírez J.M. and Fedriani J.M. 2007. Geographic variation in the adaptive landscape for seed size at dispersal in the myrmecochorous *Helleborus foetidus. Evol. Ecol.* 21: 411-430
- Aranda-Rickert A. and Fracchia S. 2011. Pogonomyrmex cunicularius as the keystone disperser of elaiosome-bearing Jatropha excisa seeds in semi-arid Argentina. Entomol. Exp. Appl. 139: 91-102
- Aronne G. and Wilcock C.C. 1994. First evidence of myrmecochory in fleshy fruited shrubs of the Mediterranean region. *New Phytol.* 127: 781-788
- Bas J.M., Oliveras J. and Gomez C. 2009. Myrmecochory and shortterm seed fate in *Rhamnus alaternus*: ant species and seed characteristics. *Acta Oecol.* 35: 380-384
- Beattie A. and Hughes L. 2002. Ant-plant interactions. In: *Plant Animal Interactions* (Herrera C.M. and Pellmyr O., Eds). Black-well Science, Oxford. pp 221-235
- Böhning-Gaese K., Gaese B. and Rabemanantsoa S.B. 1999. Importance of primary and secondary seed dispersal in the malagasy tree *Commiphora guillaumini*. *Ecology* 80: 821-832
- Bond W.J. and Slingsby P. 1984. Collapse of an ant-plant mutualism: the Argentine ant (*Iridomyrmex humilis*) and myrmecochorous Proteaceae. *Ecology* **65**: 1031-1037
- Bono J.M. and Heithaus E.R. 2002. Sex ratios and the distribution of elaiosomes in colonies of the ant, *Aphaenogaster rudis*. *Insect. Soc.* **49**: 320-325

- Boulay R., Fedriani J.M., Manzaneda A.J. and Cerdá X. 2005. Indirect effects of alternative food resources in an ant-plant interaction. *Oecologia* 144: 72-79
- Boulay R., Coll-Toledano J. and Cerdá X. 2006. Geographic variations in *Helleborus foetidus* elaiosome lipid composition: implications for dispersal by ants *Chemoecology* 16: 1-7
- Boulay R., Carro F., Soriguer R. and Cerdá X. 2007a. Synchrony between fruit maturation and effective disperser's foraging activity increases seed protection against seed predators. *Proc. R. Soc. B* 274: 2515-2522
- Boulay R., Coll-Toledano J., Manzaneda J.A. and Cerdá X. 2007b. Geographic variations in seed-dispersal by ants: are plant and seed traits decisive? *Naturwissenschaften* 94: 242-246
- Boulay R., Hefetz A., Cerdá X., Devers S., Francke W., Twele R. and Lenoir A. 2007c. Production of sexuals in a fission-performing ant: dual effects of queen pheromones and colony size. *Behav. Ecol. Sociobiol.* 61: 1531-1541
- Boulay R., Carro F., Soriguer R. and Cerdá X. 2009a. Small-scale indirect effects determine the outcome of a tripartite plantdisperser-granivore interaction. *Oecologia* 161: 529-537
- Boulay R., Cerdá X., Fertin A., Ichinose K. and Lenoir A. 2009b. Brood development into sexual females depends on the presence of a queen but not on temperature in an ant dispersing by colony fission, *Aphaenogaster senilis. Ecol. Entomol.* 34: 595-602
- Brew C.R., O'Dowd D.J. and Rae I.D. 1989. Seed dispersal by ants: behaviour-releasing compounds in elaiosomes. *Oecologia* **80**: 490-497
- Bronstein J.L. 1994. Our current understanding of mutualism. Q. Rev. Biol. 69: 31-51
- Caut S., Barroso A., Amor F. Cerdá X. and Boulay R. in press. A year in an ant's life: opportunism and seasonal variation in the foraging ecology of *Aphaenogaster senilis Ecoscience*
- Cerdá X., Angulo E., Boulay R. and Lenoir A. 2009. Individual and collective foraging decisions: a field study of worker recruitment in the gypsy ant *Aphaenogaster senilis*. *Behav. Ecol. Sociobiol.* 63: 551-562
- Christianini A.V., Mayhé-Nunes A.J. and Oliveira P.S. 2007. The role of ants in the removal of non-myrmecochorous diaspores and seed germination in a Neotropical savanna. J. Trop. Ecol. 23: 343-351
- Christianini A.V. and Oliveira P.S. 2009. The relevance of ants as seed rescuers of a primarily bird-dispersed tree in the Neotropical cerrado savanna. *Oecologia* **160**: 735-745
- Christianin V. and Oliveira P.S. 2010. Birds and ants provide complementary seed dispersal in a neotropical savanna J. Ecol. 98: 573-582
- Debussche M., Cortez J. and Rimbault I. 1987. Variation in fleshy fruit composition in the Mediterranean region: the importance of ripening season, life-form, fruit type and geo-graphical distribution. *Oikos* **49**: 244-252
- Eisner T. 1957. A comparative morphological study of the proventriculus of ants (Hymenoptera: Formicidae). *Bull. Mus. Comp. Zool. Harv. Coll.* **116**: 439-490
- Espadaler X. and Gómez C. 1996. Seed production, predation and dispersal in the Mediterranean myrmecochore *Euphorbia characias* (Euphorbiaceae). *Ecography* **19**: 7-15
- Espadaler X. and Gómez C. 1997. Soil surface searching and transport of *Euphorbia characias* seeds by ants. *Acta Oecol.* **18**: 39-46
- Fenner M. and Thompson K. 2004. *The Ecology of Seeds*. Cambridge University Press, Cambridge
- Fischer R.C., Ölzant S.M., Wanek W. and Mayer V. 2005. The fate of *Corydalis cava* elaiosomes within an ant colony of *Myrmica rubra*: elaiosomes are preferentially fed to larvae. *Insect. Soc.* 52: 55-62
- Fischer R.C., Richter A., Hadacek F. and Mayer V. 2008. Chemical differences between seeds and elaiosomes indicate an adaptation to nutritional needs of ants *Oecologia* **155**: 539-547

- Fokuhl G., Heinze J. and Poschlod P. 2007. Colony growth in *Myrmica rubra* with supplementation of myrmecochorous seeds *Ecol. Res.* 22: 845-847
- Fokuhl G., Heinze J. and Poschlod P. 2012. Myrmecochory by small ants - Beneficial effects through elaiosome nutrition and seed dispersal. Acta Oecol. 38: 71-76
- Fourcassié V. and Oliveira P.S. 2002. Foraging ecology of the giant Amazonian ant *Dinoponera gigantea* (Hymenoptera, Formicidae, Ponerinae): activity schedule, diet and spatial foraging patterns. *J. Nat. Hist.* 18: 2211-2227
- Gammans N., Bullock J.M. and Schönrogge K. 2005. Ant benefits in a seed dispersal mutualism. *Oecologia* 146: 43-49
- Giladi I. 2006. Choosing benefits or partners: a review of the evidence for the evolution of myrmecochory. *Oikos* 112: 481-492
- Gorb E. and Gorb S. 2003. Seed Dispersal by Ants in a Deciduous Forest Ecosystem. Kluwer, Dordrecht
- Gove A.D., Majer J.D. and Dunn R.R. 2007. A keystone ant species promotes seed dispersal in a "diffuse" mutualism. *Oecologia* 153: 687-697
- Grooms L. 2006. The pros and cons of TZ testing. Seed Today 10: 58-60
- Heithaus E.R. 1981. Seed predation by rodents on 3 ant-dispersed plants. *Ecology* 62: 136-145
- Herrera C.M. 1989. Frugivory and seed dispersal by carnivorous mammals and associated fruit characteristics, in undisturbed Mediterranean habitats. *Oikos* **55**: 250-262
- Herrera C.M. 1995. Plant-vertebrate seed dispersal systems in the Mediterranean: ecological, evolutionary, and historical determinants. Annu. Rev. Ecol. Syst. 26: 705-727
- Herrera C.M. 2001. Dispersión de semillas por animales en el Mediterráneo: ecología y evolución. In: *Ecosistemas mediterráneos. Análisis funcional* (Zamora R. and Pugnaire F.I., Eds). CSIC
 Asociación Española de Ecología. Madrid, Spain, pp 125-152
- Herrera C.M. 2002. Seed dispersal by vertebrates. In: *Plant–Animal Interactions* (Herrera C.M. and Pellmyr O., Eds). Blackwell, Oxford, pp 185-208
- Horvitz C.C. and Schemske D.W. 1986. Seed dispersal of a Neotropical myrmecochore: variation in removal rates and dispersal distance. *Biotropica* 18: 319-323
- Hughes L. and Westoby M. 1992. Fate of seeds adapted for dispersal by ants in Australian sclerophyll vegetation. *Ecology* 73: 1285-1299
- Hughes L., Westoby M. and Jurado E. 1994. Convergence of elaiosomes and insect prey: evidence from ant foraging behavior and fatty acid composition. *Funct. Ecol.* 8: 358-365
- Hulme P. 1997. Post-dispersal seed predation and the establishment of vertebrate dispersed plants in Mediterranean scrublands. *Oecologia* 111: 91-98
- Janzen D.H. 1983. Seed and pollen dispersal by animals: convergence in the ecology of contamination and sloppy harvest. *Biol. J. Linn. Soc.* 20: 103-113
- Jordano P. 1989. Pre-dispersal biology of *Pistacia lentiscus* (Anacardiaceae): cumulative effects on seeds removal by birds. *Oikos* 55: 375-386
- Jordano P. 1995. Angiosperm fleshy fruits and seed dispersers: a comparative analysis of adaptation and constraints in plant-animal interactions. *Am. Nat.* **145**: 163-191
- Lubertazzi D., Lubertazzi M.A.A., McCoy N., Gove A.D., Majer J.D. and Dunn R.R. 2010. The ecology of a keystone seed disperser, the ant *Rhytidoponera violacea. J. Insect. Sc.* **10**: 158
- Manzaneda A.J., Rey P. and Boulay R. 2007. Geographic and temporal variations in the ant-seed dispersal assemblage of the perennial herb *Helleborus foetidus*. *Biol. J. Linn. Soc.* **92**: 135-150
- Manzaneda A.J. and Rey P.J. 2012. Geographical and interspecific variation and the nutrient-enrichment hypothesis as an adaptive advantage of myrmecochory. *Ecography* **35**: 322-332

- Marussich W.A. 2006. Testing myrmecochory from the ant's perspective: The effects of *Datura wrightii* and *D. discolor* on queen survival and brood production in *Pogonomyrmex califor*nicus. Insect. Soc. 53: 403-411
- McKey D. 1975. The ecology of coevolved seed dispersal systems. In: *Coevolution of Animals and Plants* (Gilbert L.E. and Raven P.H., Eds). University of Texas Press, Austin, USA. pp 159-191
- Méndez M. and Díaz A. 2001. Flowering dynamics in *Arum italicum* (Araceae): relative role of inflorescence traits, flowering synchrony, and pollination context on fruit initiation *Am. J. Bot.* **88**: 1774-1780
- Morales M.A. and Heithaus E.R. 1998. Food from seed-dispersal mutualism shifts sex ratios in colonies of the ant *Aphaenogaster rudis*. *Ecology* **79**: 734-739
- Ness J.H., Morin D.F. and Giladi I. 2009. Uncommon specialization in a mutualism between a temperate herbaceous plant guild and an ant: are *Aphaenogaster* ants keystone mutualists? *Oikos* **118**: 1793-1804
- Passos L. and Oliveira P.S. 2004. Interaction between ants and fruits of *Guapira opposita* (Nyctaginaceae) in a Brazilian sandy plain rainforest: ant effects on seeds and seedlings. *Oecologia* 139: 376-382
- Pfeiffer M., Huttenlocher H. and Ayasse M. 2010. Myrmecochorous plants use chemical mimicry to cheat seed-dispersing ants. *Funct. Ecol.* 24: 545-555

- Pizo M.A. and Oliveira P.S. 1998. Interactions between ants and seeds of a non-myrmecochorous neotropical tree, *Cabralea canjerana* (Meliaceae), in the atlantic forest of southeast Brazil. *Am. J. Bot.* 85: 669-674
- Pizo M.A. and Oliveira P.S. 2000. The use of fruits and seeds by ants in the Atlantic forest of southeast Brazil. *Biotropica* **32**: 851-861
- R Development Core Team 2010. R: A language and environment for statistical computing. R Foundation for Statistical Computing, Vienna, Austria. URL http://www.R-project.org/
- Roberts J.T. and Heithaus E.R. 1986. Ants rearrange the vertebrategenerated seed shadow of a neotropical fig tree. *Ecology* 67: 1046-1051
- Snow D.W. 1971. Evolutionary aspects of fruit-eating by birds. *Ibis* 113: 194-202
- Traveset A. 1994. Cumulative effects on the reproductive output of *Pistacia terebinthus* (Anacardiaceae). *Oikos* **71**: 152-162
- Wang B.C. and Smith T.B. 2002. Closing the seed dispersal loop. *Trends Ecol. Evol.* 17: 379-385
- Wheelwright N.T. and Orians G.H. 1982. Seed dispersal by animals: contrasts with pollen dispersal, problems of terminology, and constraints on coevolution. *Am. Nat.* **119**: 4020-413
- Zelikova T.J., Dunn R.R. and Sanders N.J. 2008. Variation in seed dispersal along an elevational gradient in Great Smoky Mountains National Park. Acta Oecol. 34: 155-162